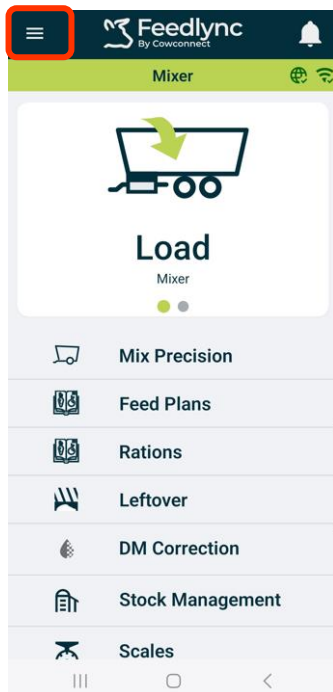
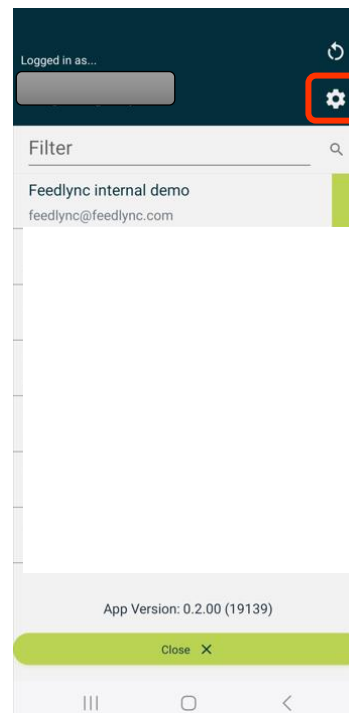


How to Turn on Bluetooth in the Feedlync App

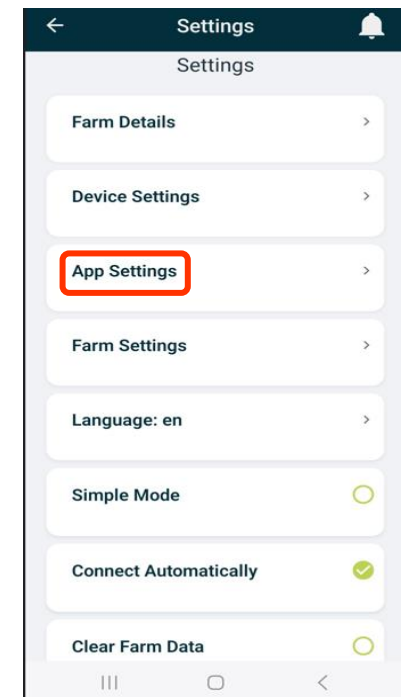
1. Log on to the Feedlync app and select the menu on the top right-hand side of the screen.



2. Select the settings cog on the top right.



3. Select **App Settings**.



[DK +45 30 74 00 50](tel:+4530740050)

[UK +44 20 3966 90 63](tel:+442039669063)

[NL +31 85 888 23 91](tel:+31858882391)

[IE +353 56 780 7100](tel:+353567807100)

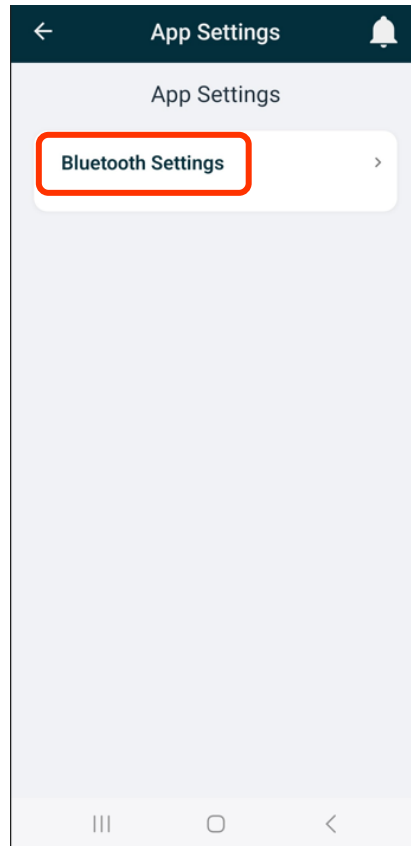
[FR +33 26 188 00 01](tel:+33261880001)

[SE +46 10 888 59 10](tel:+46108885910)

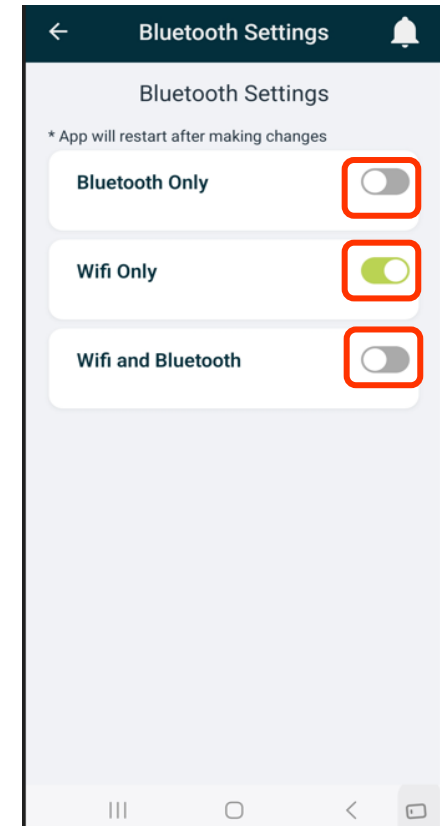
[DE +49 615 127 491 23](tel:+4961512749123)

Continued.....

4. Select **Bluetooth Settings**.



5. Please toggle on the correct option, as advised by Support.



[DK +45 30 74 00 50](tel:+4530740050)

[UK +44 20 3966 90 63](tel:+442039669063)

[NL +31 85 888 23 91](tel:+31858882391)

[IE +353 56 780 7100](tel:+353567807100)

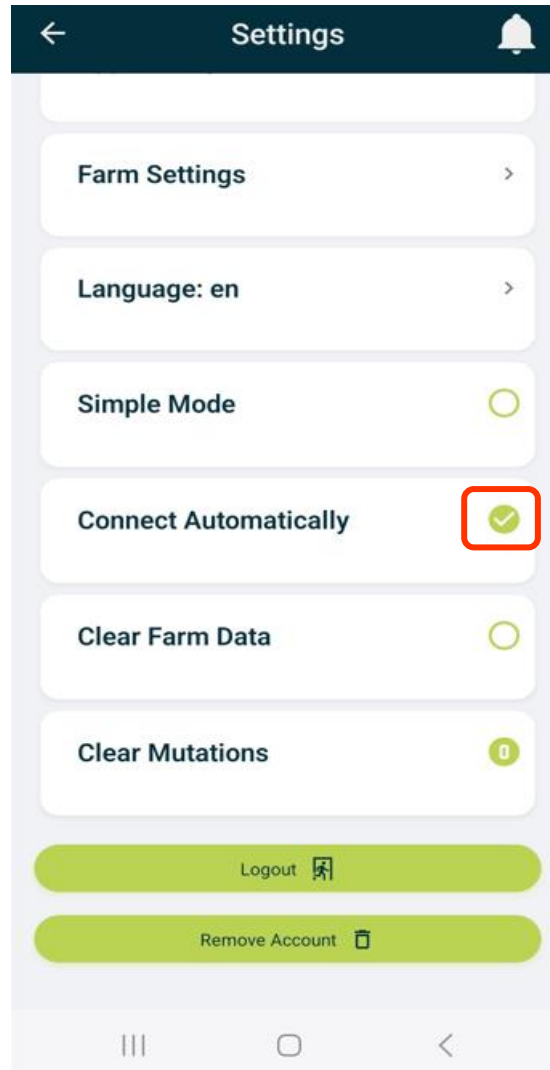
[FR +33 26 188 00 01](tel:+33261880001)

[SE +46 10 888 59 10](tel:+46108885910)

[DE +49 615 127 491 23](tel:+4961512749123)

Continued.....

NB: It is important to ensure that you also untick/turn OFF the **Connect Automatically**. You will find this in the settings menu.



[DK +45 30 74 00 50](tel:+4530740050)

[UK +44 20 3966 90 63](tel:+442039669063)

[NL +31 85 888 23 91](tel:+31858882391)

[IE +353 56 780 7100](tel:+353567807100)

[FR +33 26 188 00 01](tel:+33261880001)

[SE +46 10 888 59 10](tel:+46108885910)

[DE +49 615 127 491 23](tel:+4961512749123)